



Yeast

From Wikipedia, the free encyclopedia

Yeasts are eukaryotic, single-celled microorganisms classified as members of the fungus kingdom. The yeast lineage originated hundreds of millions of years ago, and 1,500 species are currently identified.^{[1][2][3]} They are estimated to constitute 1% of all described fungal species.^[4] Yeasts are unicellular organisms which evolved from multicellular ancestors,^[5] with some species having the ability to develop multicellular characteristics by forming strings of connected budding cells known as pseudohyphae or false hyphae.^[6] Yeast sizes vary greatly, depending on species and environment, typically measuring 3–4 μm in diameter, although some yeasts can grow to 40 μm in size.^[7] Most yeasts reproduce asexually by mitosis, and many do so by the asymmetric division process known as budding.

Yeasts, with their single-celled growth habit, can be contrasted with molds, which grow hyphae. Fungal species that can take both forms (depending on temperature or other conditions) are called dimorphic fungi ("dimorphic" means "having two forms").

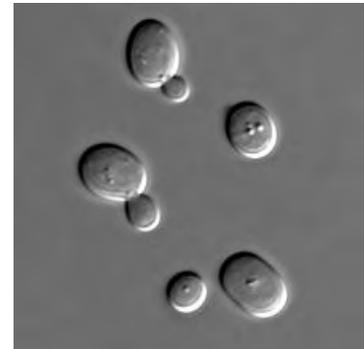
By fermentation, the yeast species *Saccharomyces cerevisiae* converts carbohydrates to carbon dioxide and alcohols – for thousands of years the carbon dioxide has been used in baking and the alcohol in alcoholic beverages.^[8] It is also a centrally important model organism in modern cell biology research, and is one of the most thoroughly researched eukaryotic microorganisms. Researchers have used it to gather information about the biology of the eukaryotic cell and ultimately human biology.^[9] Other species of yeasts, such as *Candida albicans*, are opportunistic pathogens and can cause infections in humans. Yeasts have recently been used to generate electricity in microbial fuel cells,^[10] and produce ethanol for the biofuel industry.

Yeasts do not form a single taxonomic or phylogenetic grouping. The term "yeast" is often taken as a synonym for *Saccharomyces cerevisiae*,^[11] but the phylogenetic diversity of yeasts is shown by their placement in two separate phyla: the Ascomycota and the Basidiomycota. The budding yeasts ("true yeasts") are classified in the order Saccharomycetales,^[12] within the phylum Ascomycota.

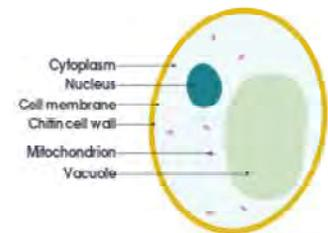
Contents

- 1 History
- 2 Nutrition and growth
- 3 Ecology
- 4 Reproduction
- 5 Uses
 - 5.1 Alcoholic beverages
 - 5.1.1 Beer
 - 5.1.2 Wine
 - 5.2 Baking
 - 5.3 Bioremediation
 - 5.4 Industrial ethanol production
 - 5.5 Nonalcoholic beverages
 - 5.6 Nutritional supplements
 - 5.7 Probiotics
 - 5.8 Aquarium hobby
 - 5.9 Yeast extract

Yeast



Yeast of the species *Saccharomyces cerevisiae*



Cross-sectional labelled diagram of a typical yeast cell

Scientific classification

Domain: Eukaryota

Kingdom: Fungi

Phyla and Subphyla

Ascomycota p. p.

- Saccharomycotina (true yeasts)
- Taphrinomycotina p. p.
 - Schizosaccharomycetes (fission yeasts)

Basidiomycota p. p.

- Agaricomycotina p. p.
 - Tremellomycetes
- Pucciniomycotina p. p.
 - Microbotryomycetes

- 5.10 Scientific research
- 5.11 Genetically engineered biofactories
- 6 Pathogenic yeasts
- 7 Food spoilage
- 8 See also
- 9 Further reading
- 10 References
- 11 External links

History

The word "yeast" comes from Old English *gist*, *gyst*, and from the Indo-European root *yes-*, meaning "boil", "foam", or "bubble".

^[13] Yeast microbes are probably one of the earliest domesticated organisms. Archaeologists digging in Egyptian ruins found early grinding stones and baking chambers for yeast-raised bread, as well as drawings of 4,000-year-old bakeries and breweries.^[14] In 1680, Dutch naturalist Anton van Leeuwenhoek first microscopically observed yeast, but at the time did not consider them to be living organisms, but rather globular structures.^[15] Researchers were doubtful whether yeasts were algae or fungi,^[16] but in 1837 Theodor Schwann recognized them as fungi.^{[17][18]}

In 1857, French microbiologist Louis Pasteur proved in the paper "*Mémoire sur la fermentation alcoolique*" that alcoholic fermentation was conducted by living yeasts and not by a chemical catalyst.^{[14][19]} Pasteur showed that by bubbling oxygen into the yeast broth, cell growth could be increased, but fermentation was inhibited – an observation later called the "Pasteur effect".

By the late 18th century, two yeast strains used in brewing had been identified: *Saccharomyces cerevisiae* (top-fermenting yeast) and *S. carlsbergensis* (bottom-fermenting yeast). *S. cerevisiae* has been sold commercially by the Dutch for bread-making since 1780; while, around 1800, the Germans started producing *S. cerevisiae* in the form of cream. In 1825, a method was developed to remove the liquid so the yeast could be prepared as solid blocks.^[20] The industrial production of yeast blocks was enhanced by the introduction of the filter press in 1867. In 1872, Baron Max de Springer developed a manufacturing process to create granulated yeast, a technique that was used until the first World War.^[21] In the United States, naturally occurring airborne yeasts were used almost exclusively until commercial yeast was marketed at the Centennial Exposition in 1876 in Philadelphia, where Charles L. Fleischmann exhibited the product and a process to use it, as well as serving the resultant baked bread.^[22]

Nutrition and growth

Yeasts are chemoorganotrophs, as they use organic compounds as a source of energy and do not require sunlight to grow. Carbon is obtained mostly from hexose sugars, such as glucose and fructose, or disaccharides such as sucrose and maltose. Some species can metabolize pentose sugars such as ribose,^[23] alcohols, and organic acids. Yeast species either require oxygen for aerobic cellular respiration (obligate aerobes) or are anaerobic, but also have aerobic methods of energy production (facultative anaerobes). Unlike bacteria, no known yeast species grow only anaerobically (obligate anaerobes). Yeasts grow best in a neutral or slightly acidic pH environment.

Yeasts vary in regard to the temperature range in which they grow best. For example, *Leucosporidium frigidum* grows at −2 to 20 °C (28 to 68 °F), *Saccharomyces telluris* at 5 to 35 °C (41 to 95 °F), and *Candida slooffi* at 28 to 45 °C (82 to 113 °F).^[24] The cells can survive freezing under certain conditions, with viability decreasing over time.

In general, yeasts are grown in the laboratory on solid growth media or in liquid broths. Common media used for the cultivation of yeasts include potato dextrose agar or potato dextrose broth, Wallerstein Laboratories nutrient agar, yeast peptone dextrose agar, and yeast mould agar or broth. Home brewers who cultivate yeast frequently use dried malt extract and agar as a solid growth medium. The antibiotic cycloheximide is sometimes added to yeast growth media to inhibit the growth of *Saccharomyces* yeasts and select for wild/indigenous yeast species. This will change the yeast process.

The appearance of a white, thready yeast, commonly known as kahm yeast, is often a byproduct of the lactofermentation (or pickling) of certain vegetables, usually the result of exposure to air. Although harmless, it can give pickled vegetables a bad flavor and must be removed regularly during fermentation.^[25]

Ecology

Yeasts are very common in the environment, and are often isolated from sugar-rich materials. Examples include naturally occurring yeasts on the skins of fruits and berries (such as grapes, apples, or peaches), and exudates from plants (such as plant saps or cacti). Some yeasts are found in association with soil and insects.^{[26][27]} The ecological function and biodiversity of yeasts are relatively unknown compared to those of other microorganisms.^[28] Yeasts, including *Candida albicans*, *Rhodotorula rubra*, *Torulopsis* and *Trichosporon cutaneum*, have been found living in between people's toes as part of their skin flora.^[29] Yeasts are also present in the gut flora of mammals and some insects^[30] and even deep-sea environments host an array of yeasts.^{[31][32]}

An Indian study of seven bee species and 9 plant species found 45 species from 16 genera colonise the nectaries of flowers and honey stomachs of bees. Most were members of the *Candida* genus; the most common species in honey stomachs was *Dekkera intermedia* and in flower nectaries, *Candida blankii*.^[33] Yeast colonising nectaries of the stinking hellebore have been found to raise the temperature of the flower, which may aid in attracting pollinators by increasing the evaporation of volatile organic compounds.^{[28][34]} A black yeast has been recorded as a partner in a complex relationship between ants, their mutualistic fungus, a fungal parasite of the fungus and a bacterium that kills the parasite. The yeast has a negative effect on the bacteria that normally produce antibiotics to kill the parasite, so may affect the ants' health by allowing the parasite to spread.^[35]

Certain strains of some species of yeasts produce proteins called yeast killer toxins that allow them to eliminate competing strains. (See main article on killer yeast.) This can cause problems for winemaking but could potentially also be used to advantage by using killer toxin-producing strains to make the wine. Yeast killer toxins may also have medical applications in treating yeast infections (see "Pathogenic yeasts" section below).^[36]

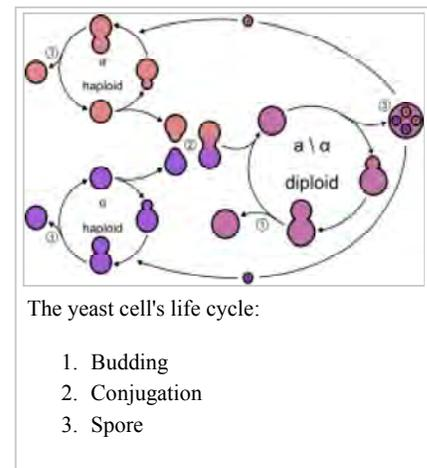
Reproduction

Yeasts, like all fungi, may have asexual and sexual reproductive cycles. The most common mode of vegetative growth in yeast is asexual reproduction by budding.^[37] Here, a small bud (also known as a bleb), or daughter cell, is formed on the parent cell. The nucleus of the parent cell splits into a daughter nucleus and migrates into the daughter cell. The bud continues to grow until it separates from the parent cell, forming a new cell.^[38] The daughter cell produced during the budding process is generally smaller than the mother cell. Some yeasts, including *Schizosaccharomyces pombe*, reproduce by fission instead of budding,^[37] thereby creating two identically sized daughter cells.

In general, under high-stress conditions such as nutrient starvation, haploid cells will die; under the same conditions, however, diploid cells can undergo sporulation, entering sexual reproduction (meiosis) and producing a variety of haploid spores, which can go on to mate (conjugate), reforming the diploid.^[39]

The haploid fission yeast *Schizosaccharomyces pombe* is a facultative sexual microorganism that can undergo mating when nutrients are limiting.^{[3][40]} Exposure of *S. pombe* to hydrogen peroxide, an agent that causes oxidative stress leading to oxidative DNA damage, strongly induces mating and the formation of meiotic spores.^[41] The budding yeast *Saccharomyces cerevisiae* reproduces by mitosis as diploid cells when nutrients are abundant, but when starved, this yeast undergoes meiosis to form haploid spores.^[42] Haploid cells may then reproduce asexually by mitosis. Katz Ezov et al.^[43] presented evidence that in natural *S. cerevisiae* populations clonal reproduction and selfing (in the form of intratetrad mating) predominate. In nature, mating of haploid cells to form diploid cells is most often between members of the same clonal population and out-crossing is uncommon.^[44] Analysis of the ancestry of natural *S. cerevisiae* strains led to the conclusion that out-crossing occurs only about once every 50,000 cell divisions.^[44] These observations suggest that the possible long-term benefits of outcrossing (e.g. generation of diversity) are likely to be insufficient for generally maintaining sex from one generation to the next.^[45] Rather, a short-term benefit, such as recombinational repair during meiosis,^{[46][47]} may be the key to the maintenance of sex in *S. cerevisiae*.

Some pucciniomycete yeasts, in particular species of *Sporidiobolus* and *Sporobolomyces*, produce aerially dispersed, asexual



ballistoconidia.^[48]

Uses

The useful physiological properties of yeast have led to their use in the field of biotechnology. Fermentation of sugars by yeast is the oldest and largest application of this technology. Many types of yeasts are used for making many foods: baker's yeast in bread production, brewer's yeast in beer fermentation, and yeast in wine fermentation and for xylitol production.^[49] So-called red rice yeast is actually a mold, *Monascus purpureus*. Yeasts include some of the most widely used model organisms for genetics and cell biology.^[50]

Alcoholic beverages

Alcoholic beverages are defined as beverages that contain ethanol (C₂H₅OH). This ethanol is almost always produced by fermentation – the metabolism of carbohydrates by certain species of yeasts under anaerobic or low-oxygen conditions. Beverages such as mead, wine, beer, or distilled spirits all use yeast at some stage of their production. A distilled beverage is a beverage containing ethanol that has been purified by distillation. Carbohydrate-containing plant material is fermented by yeast, producing a dilute solution of ethanol in the process. Spirits such as whiskey and rum are prepared by distilling these dilute solutions of ethanol. Components other than ethanol are collected in the condensate, including water, esters, and other alcohols, which (in addition to that provided by the oak in which it may be aged) account for the flavour of the beverage.

Beer

Brewing yeasts may be classed as "top-cropping" (or "top-fermenting") and "bottom-cropping" (or "bottom-fermenting").^[51] Top-cropping yeasts are so called because they form a foam at the top of the wort during fermentation. An example of a top-cropping yeast is *Saccharomyces cerevisiae*, sometimes called an "ale yeast".^[52] Bottom-cropping yeasts are typically used to produce lager-type beers, though they can also produce ale-type beers. These yeasts ferment well at low temperatures. An example of bottom-cropping yeast is *Saccharomyces pastorianus*, formerly known as *S. carlsbergensis*.

Decades ago, taxonomists reclassified *S. carlsbergensis* (uvarum) as a member of *S. cerevisiae*, noting that the only distinct difference between the two is metabolic. Lager strains of *S. cerevisiae* secrete an enzyme called melibiase, allowing them to hydrolyse melibiose, a disaccharide, into more fermentable monosaccharides. Top- and bottom-cropping and cold- and warm-fermenting distinctions are largely generalizations used by laypersons to communicate to the general public.^[53]

The most common top-cropping brewer's yeast, *S. cerevisiae*, is the same species as the common baking yeast.^[54] Brewer's yeast is also very rich in essential minerals and the B vitamins (except B₁₂).^[55] However, baking and brewing yeasts typically belong to different strains, cultivated to favour different characteristics: baking yeast strains are more aggressive, to carbonate dough in the shortest amount of time possible; brewing yeast strains act slower but tend to produce fewer off-flavours and tolerate higher alcohol concentrations (with some strains, up to 22%).

Dekkera/Brettanomyces is a genus of yeast known for its important role in the production of 'lambic' and specialty sour ales, along with the secondary conditioning of a particular Belgian Trappist beer.^[56] The taxonomy of the genus *Brettanomyces* has been debated since its early discovery and has seen many reclassifications over the years. Early classification was based on a few species that reproduced asexually (anamorph form) through multipolar budding.^[57] Shortly after, the formation of ascospores was observed and the genus *Dekkera*, which reproduces sexually (teleomorph form), was introduced as part of the taxonomy.^[58] The current taxonomy includes five species within the genera of *Dekkera/Brettanomyces*. Those are the anamorphs *Brettanomyces bruxellensis*, *Brettanomyces anomalus*, *Brettanomyces custersianus*, *Brettanomyces naardenensis*, and *Brettanomyces nanus*, with teleomorphs existing for the first two species, *Dekkera bruxellensis* and *Dekkera anomala*.^[59] The distinction between *Dekkera* and *Brettanomyces* is arguable, with Oelofse et al. (2008) citing Loureiro and Malfeito-Ferreira from 2006 when they affirmed that



Yeast ring used by Swedish homebrewers in the 19th century to preserve yeast between brewing sessions.



Bubbles of carbon dioxide forming during beer-brewing^[9]

current molecular DNA detection techniques have uncovered no variance between the anamorph and teleomorph states. Over the past decade, *Brettanomyces* spp. have seen an increasing use in the craft-brewing sector of the industry, with a handful of breweries having produced beers that were primarily fermented with pure cultures of *Brettanomyces* spp. This has occurred out of experimentation, as very little information exists regarding pure culture fermentative capabilities and the aromatic compounds produced by various strains. *Dekkera/Brettanomyces* spp. have been the subjects of numerous studies conducted over the past century, although a majority of the recent research has focused on enhancing the knowledge of the wine industry. Recent research on eight *Brettanomyces* strains available in the brewing industry focused on strain-specific fermentations and identified the major compounds produced during pure culture anaerobic fermentation in wort.^[60]

Wine

Yeast is used in winemaking, where it converts the sugars present (glucose and fructose) in grape juice (must) into ethanol. Yeast is normally already present on grape skins. Fermentation can be done with this endogenous "wild yeast",^[61] but this procedure gives unpredictable results, which depend upon the exact types of yeast species present. For this reason, a pure yeast culture is usually added to the must; this yeast quickly dominates the fermentation. The wild yeasts are repressed, which ensures a reliable and predictable fermentation.^[62]

Most added wine yeasts are strains of *S. cerevisiae*, though not all strains of the species are suitable.^[62] Different *S. cerevisiae* yeast strains have differing physiological and fermentative properties, therefore the actual strain of yeast selected can have a direct impact on the finished wine.^[63] Significant research has been undertaken into the development of novel wine yeast strains that produce atypical flavour profiles or increased complexity in wines.^{[64][65]}

The growth of some yeasts, such as *Zygosaccharomyces* and *Brettanomyces*, in wine can result in wine faults and subsequent spoilage.^[66] *Brettanomyces* produces an array of metabolites when growing in wine, some of which are volatile phenolic compounds. Together, these compounds are often referred to as "*Brettanomyces* character", and are often described as "antiseptic" or "barnyard" type aromas. *Brettanomyces* is a significant contributor to wine faults within the wine industry.^[67]

Researchers from the University of British Columbia, Canada, have found a new strain of yeast that has reduced amines. The amines in red wine and Chardonnay produce off-flavors and cause headaches and hypertension in some people. About 30% of people are sensitive to biogenic amines, such as histamines.^[68]

Baking

Yeast, the most common one being *S. cerevisiae*, is used in baking as a leavening agent, where it converts the food/fermentable sugars present in dough into the gas carbon dioxide. This causes the dough to expand or rise as gas forms pockets or bubbles. When the dough is baked, the yeast dies and the air pockets "set", giving the baked product a soft and spongy texture. The use of potatoes, water from potato boiling, eggs, or sugar in a bread dough accelerates the growth of yeasts. Most yeasts used in baking are of the same species common in alcoholic fermentation. In addition, *Saccharomyces exiguus* (also known as *S. minor*), a wild yeast found on plants, fruits, and grains, is occasionally used for baking. In breadmaking, the yeast initially respire aerobically, producing carbon dioxide and water. When the oxygen is depleted, fermentation begins, producing ethanol as a waste product; however, this evaporates during baking.^[69]

It is not known when yeast was first used to bake bread. The first records that show this use came from Ancient Egypt.^[8] Researchers speculate a mixture of flour meal and water was left longer than usual on a warm day and the yeasts that occur in natural contaminants of the flour caused it to ferment before baking. The resulting bread would have been lighter and tastier than the normal flat, hard cake.

Today, there are several retailers of baker's yeast; one of the earlier developments in North America is Fleischmann's Yeast, in 1868. During World War II, Fleischmann's developed a granulated active dry yeast which did not require refrigeration, had a longer shelf life than fresh yeast, and rose twice as fast. Baker's yeast is also sold as a fresh yeast compressed into a square "cake". This form perishes quickly, so must be used soon after production. A weak solution of water and sugar can be used to determine whether yeast is expired. In the solution, active yeast will foam and



A block of compressed fresh yeast

bubble as it ferments the sugar into ethanol and carbon dioxide. Some recipes refer to this as proofing the yeast, as it "proves" (tests) the viability of the yeast before the other ingredients are added. When a sourdough starter is used, flour and water are added instead of sugar; this is referred to as proofing the sponge.

When yeast is used for making bread, it is mixed with flour, salt, and warm water or milk. The dough is kneaded until it is smooth, and then left to rise, sometimes until it has doubled in size. The dough is then shaped into loaves. Some bread doughs are knocked back after one rising and left to rise again (this is called dough proofing) and then baked. A longer rising time gives a better flavour, but the yeast can fail to raise the bread in the final stages if it is left for too long initially.



Active dried yeast, a granulated form in which yeast is commercially sold

Bioremediation

Some yeasts can find potential application in the field of bioremediation. One such yeast, *Yarrowia lipolytica*, is known to degrade palm oil mill effluent, TNT (an explosive material), and other hydrocarbons, such as alkanes, fatty acids, fats and oils.^[70] It can also tolerate high concentrations of salt and heavy metals,^[71] and is being investigated for its potential as a heavy metal biosorbent.^[72] *Saccharomyces cerevisiae* has potential to bioremediate toxic pollutants like arsenic from industrial effluent.^[73] Bronze statues are known to be degraded by certain species of yeast.^[74] Different yeasts from Brazilian gold mines bioaccumulate free and complexed silver ions.^[75]

Industrial ethanol production

The ability of yeast to convert sugar into ethanol has been harnessed by the biotechnology industry to produce ethanol fuel. The process starts by milling a feedstock, such as sugar cane, field corn, or other cereal grains, and then adding dilute sulfuric acid, or fungal alpha amylase enzymes, to break down the starches into complex sugars. A glucoamylase is then added to break the complex sugars down into simple sugars. After this, yeasts are added to convert the simple sugars to ethanol, which is then distilled off to obtain ethanol up to 96% in purity.^[76]

Saccharomyces yeasts have been genetically engineered to ferment xylose, one of the major fermentable sugars present in cellulosic biomasses, such as agriculture residues, paper wastes, and wood chips.^{[77][78]} Such a development means ethanol can be efficiently produced from more inexpensive feedstocks, making cellulosic ethanol fuel a more competitively priced alternative to gasoline fuels.^[79]

Nonalcoholic beverages

A number of sweet carbonated beverages can be produced by the same methods as beer, except the fermentation is stopped sooner, producing carbon dioxide, but only trace amounts of alcohol, leaving a significant amount of residual sugar in the drink.

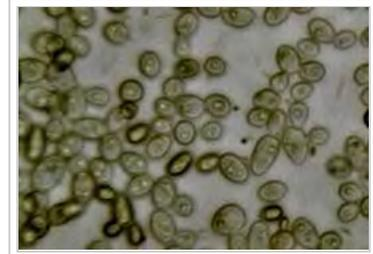
- **Root beer**, originally made by Native Americans, commercialized in the United States by Charles Elmer Hires and especially popular during Prohibition
- **Kvass**, a fermented drink made from rye, popular in Eastern Europe. It has a recognizable, but low alcoholic content.^[80]
- **Kombucha**, a fermented sweetened tea. Yeast in symbiosis with acetic acid bacteria is used in its preparation. Species of yeasts found in the tea can vary, and may include: *Brettanomyces bruxellensis*, *Candida stellata*, *Schizosaccharomyces pombe*, *Torulaspora delbrueckii* and *Zygosaccharomyces bailii*.^[81] Also popular in Eastern Europe and some former Soviet republics under the name *čajnyj grib* (Russian: Чайный гриб), which means "tea mushroom".
- **Kefir** and **kumis** are made by fermenting milk with yeast and bacteria.^[82]
- **Mauby** (Spanish: *mabi*), made by fermenting sugar with the wild yeasts naturally present on the bark of the *Colubrina elliptica* tree, popular in the Caribbean



A kombucha culture fermenting in a jar

Nutritional supplements

Yeast is used in nutritional supplements, especially those marketed to vegans. It is often referred to as "nutritional yeast" when sold as a dietary supplement. Nutritional yeast is a deactivated yeast, usually *S. cerevisiae*. It is an excellent source of protein and vitamins, especially the B-complex vitamins,^[83] as well as other minerals and cofactors required for growth. It is also naturally low in fat and sodium. Contrary to some claims, it contains little or no vitamin B₁₂.^[55] Some brands of nutritional yeast, though not all, are fortified with vitamin B₁₂, which is produced separately by bacteria.^[84]



Yeast and bacteria in kombucha at 400X

In 1920, the Fleischmann Yeast Company began to promote yeast cakes in a successful "Yeast for Health" campaign. They initially emphasized yeast as a source of vitamins, good for skin and digestion. Their later advertising claimed a much broader range of health benefits, and was censured as misleading by the Federal Trade Commission. The fad for yeast cakes lasted until the late 1930s.^[85]

Nutritional yeast has a nutty, cheesy flavor and is often used as an ingredient in cheese substitutes. Another popular use is as a topping for popcorn. It can also be used in mashed and fried potatoes, as well as in scrambled eggs. It comes in the form of flakes, or as a yellow powder similar in texture to cornmeal. In Australia, it is sometimes sold as "savory yeast flakes". Though "nutritional yeast" usually refers to commercial products, inadequately fed prisoners have used "home-grown" yeast to prevent vitamin deficiency.^[86]

Probiotics

Some probiotic supplements use the yeast *S. boulardii* to maintain and restore the natural flora in the gastrointestinal tract. *S. boulardii* has been shown to reduce the symptoms of acute diarrhea,^[87] reduce the chance of infection by *Clostridium difficile* (often identified simply as *C. difficile* or *C. diff*),^[88] reduce bowel movements in diarrhea-predominant IBS patients,^[89] and reduce the incidence of antibiotic-, traveler's-, and HIV/AIDS-associated diarrheas.^[90]

Aquarium hobby

Yeast is often used by aquarium hobbyists to generate carbon dioxide (CO₂) to nourish plants in planted aquaria.^[91] CO₂ levels from yeast are more difficult to regulate than those from pressurized CO₂ systems. However, the low cost of yeast makes it a widely used alternative.^[91]

Yeast extract

Yeast extract is the common name for various forms of processed yeast products that are used as food additives or flavours. They are often used in the same way that monosodium glutamate (MSG) is used and, like MSG, often contain free glutamic acid.^[92] The general method for making yeast extract for food products such as Vegemite and Marmite on a commercial scale is to add salt to a suspension of yeast, making the solution hypertonic, which leads to the cells' shrivelling up. This triggers autolysis, wherein the yeast's digestive enzymes break their own proteins down into simpler compounds, a process of self-destruction. The dying yeast cells are then heated to complete their breakdown, after which the husks (yeast with thick cell walls that would give poor texture) are separated. Yeast autolysates are used in Vegemite and Promite (Australia); Marmite, Bovril and Oxo (the United Kingdom, Republic of Ireland and South Africa); and Cenovis (Switzerland).



Marmite and Vegemite, products made from yeast extract

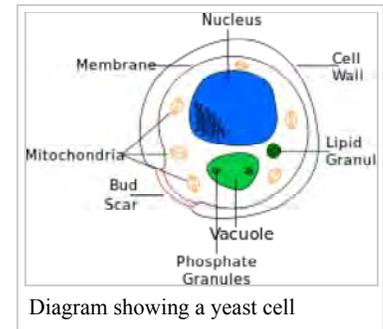
Marmite and Vegemite have a distinctive dark colour

Scientific research

Several yeasts, in particular *S. cerevisiae*, have been widely used in genetics and cell biology, largely because *S. cerevisiae* is a simple eukaryotic cell, serving as a model for all eukaryotes, including humans, for the study of fundamental cellular processes such as the cell cycle, DNA replication, recombination, cell division, and metabolism. Also, yeasts are easily manipulated and cultured in the laboratory, which has allowed for the development of powerful standard techniques, such as yeast two-hybrid,^[93]

synthetic genetic array analysis,^[94] and tetrad analysis. Many proteins important in human biology were first discovered by studying their homologues in yeast; these proteins include cell cycle proteins, signaling proteins, and protein-processing enzymes.^[95]

On 24 April 1996, *S. cerevisiae* was announced to be the first eukaryote to have its genome, consisting of 12 million base pairs, fully sequenced as part of the Genome Project.^[96] At the time, it was the most complex organism to have its full genome sequenced, and the work seven years and the involvement of more than 100 laboratories to accomplish.^[97] The second yeast species to have its genome sequenced was *Schizosaccharomyces pombe*, which was completed in 2002.^{[98][99]} It was the sixth eukaryotic genome sequenced and consists of 13.8 million base pairs. As of 2014, over 50 yeast species have had their genomes sequenced and published.^[100]



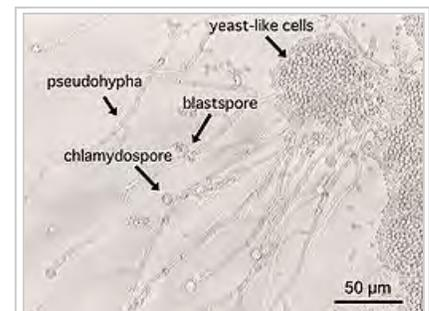
Genetically engineered biofactories

Various yeast species have been genetically engineered to efficiently produce various drugs, a technique called metabolic engineering. *S. cerevisiae* is easy to genetically engineer; its physiology, metabolism and genetics are well known, and it is amenable for use in harsh industrial conditions. A wide variety of chemical in different classes can be produced by engineered yeast, including phenolics, isoprenoids, alkaloids, and polyketides.^[101] About 20% of biopharmaceuticals are produced in *S. cerevisiae*, including insulin, vaccines for hepatitis, and human serum albumin.^[102]

Pathogenic yeasts

Some species of yeast are opportunistic pathogens that can cause infection in people with compromised immune systems. *Cryptococcus neoformans* and *Cryptococcus gattii* are significant pathogens of immunocompromised people. They are the species primarily responsible for cryptococcosis, a fungal disease that occurs in about one million HIV/AIDS patients, causing over 600,000 deaths annually.^[103] The cells of these yeast are surrounded by a rigid polysaccharide capsule, which helps to prevent them from being recognised and engulfed by white blood cells in the human body.^[104]

Yeasts of the *Candida* genus, another group of opportunistic pathogens, cause oral and vaginal infections in humans, known as candidiasis. *Candida* is commonly found as a commensal yeast in the mucous membranes of humans and other warm-blooded animals. However, sometimes these same strains can become pathogenic. The yeast cells sprout a hyphal outgrowth, which locally penetrates the mucosal membrane, causing irritation and shedding of the tissues.^[105] The pathogenic yeasts of candidiasis in probable descending order of virulence for humans are: *C. albicans*, *C. tropicalis*, *C. stellatoidea*, *C. glabrata*, *C. krusei*, *C. parapsilosis*, *C. guilliermondii*, *C. viswanathii*, *C. lusitanae*, and *Rhodotorula mucilaginosa*.^[106] *Candida glabrata* is the second most common *Candida* pathogen after *C. albicans*, causing infections of the urogenital tract, and of the bloodstream (candidemia).^[107]



A photomicrograph of *Candida albicans* showing hyphal outgrowth and other morphological characteristics

Food spoilage

Yeasts are able to grow in foods with a low pH (5.0 or lower) and in the presence of sugars, organic acids, and other easily metabolized carbon sources.^[108] During their growth, yeasts metabolize some food components and produce metabolic end products. This causes the physical, chemical, and sensible properties of a food to change, and the food is spoiled.^[109] The growth of yeast within food products is often seen on their surfaces, as in cheeses or meats, or by the fermentation of sugars in beverages, such as juices, and semiliquid products, such as syrups and jams.^[108] The yeast of the *Zygosaccharomyces* genus have had a long history as spoilage yeasts within the food industry. This is mainly because these species can grow in the presence of high sucrose, ethanol, acetic acid, sorbic acid, benzoic acid, and sulphur dioxide concentrations,^[66] representing some of the commonly used food preservation methods. Methylene blue is used to test for the presence of live yeast cells.^[110] In oenology, the major spoilage yeast is *Brettanomyces bruxellensis*.

See also

- Bioaerosol
- Ethanol fermentation
- Mycosis (fungal infection in animals)
- Start point (yeast)
- WHI3
- Zymology
- Evolution of aerobic fermentation

Further reading

- Alexopoulos CJ, Mims CW, Blackwell M (1996). *Introductory Mycology*. New York, New York: Wiley. ISBN 978-0-471-52229-4.
- Kirk PM, Cannon PF, Minter DW, Stalpers JA (2008). *Dictionary of the Fungi* (10th ed.). Wallingford, UK: CAB International. ISBN 978-0-85199-826-8.
- Kurtzman CP; Fell JW; Boekhout T, eds. (2011). *The Yeasts: A Taxonomic Study*. **1** (5th ed.). Amsterdam, etc.: Elsevier. ISBN 978-0-12-384708-9.
- Moore-Landecker E. (1996). *Fundamentals of the Fungi*. Englewood Cliffs, New Jersey: Prentice Hall. ISBN 978-0-13-376864-0.
- Priest FG, Stewart GG (2006). *Handbook of Brewing* (2nd ed.). CRC Press. p. 691. ISBN 978-1-4200-1517-1.

References

- Molecular Mechanisms in Yeast Carbon Metabolism (<https://books.google.no/books?id=7NclBAAAQBAJ&pg=PA98&dq=S.+cerevisiae+probably+more+than+300+million+years+ago&hl=no&sa=X&ved=0ahUKEwiepaI0p7NAhVFMZ0KHYYIyCnsQ6AEIHTAA#v=onepage&q=S.%20cerevisiae%20probably%20more%20than%20300%20million%20years%20ago&f=false>) The second completely sequenced yeast genome came 6 years later from the fission yeast *Schizosaccharomyces pombe*, which diverged from *S. cerevisiae* probably more than 300 million years ago
- Kurtzman CP, Fell JW (2006). "Yeast Systematics and Phylogeny—Implications of Molecular Identification Methods for Studies in Ecology". *Biodiversity and Ecophysiology of Yeasts, The Yeast Handbook*,. Springer.
- Hoffman CS; Wood V; Fantes PA (October 2015). "An Ancient Yeast for Young Geneticists: A Primer on the *Schizosaccharomyces pombe* Model System". *Genetics*. **201** (2): 403–23. doi:10.1534/genetics.115.181503. PMC 4596657. PMID 26447128.
- Kurtzman CP, Piškur J (2006). "Taxonomy and phylogenetic diversity among the yeasts". In Sunnerhagen P, Piskur J. *Comparative Genomics: Using Fungi as Models*. Berlin: Springer. pp. 29–46. ISBN 978-3-540-31480-6.
- Yong E. (16 January 2012). "Yeast suggests speedy start for multicellular life". *Nature News*. Nature.
- Kurtzman CP, Fell JW (2005). in: The Yeast Handbook, Gábor P, de la Rosa CL, eds. *Biodiversity and Ecophysiology of Yeasts*. Berlin: Springer. pp. 11–30. ISBN 978-3-540-26100-1.
- Walker K, Skelton H, Smith K (2002). "Cutaneous lesions showing giant yeast forms of *Blastomyces dermatitidis*". *Journal of Cutaneous Pathology*. **29** (10): 616–618. doi:10.1034/j.1600-0560.2002.291009.x. PMID 12453301.
- Legras JL, Merdinoglu D, Cornuet JM, Karst F (2007). "Bread, beer and wine: *Saccharomyces cerevisiae* diversity reflects human history". *Molecular Ecology*. **16** (10): 2091–2102. doi:10.1111/j.1365-294X.2007.03266.x. PMID 17498234.
- Ostergaard S, Olsson L, Nielsen J (2000). "Metabolic Engineering of *Saccharomyces cerevisiae*". *Microbiology and Molecular Biology Reviews*. **64** (1): 34–50. doi:10.1128/MMBR.64.1.34-50.2000. PMC 98985. PMID 10704473.
- "Bioprocess automation". Helsinki University of Technology. 2007. Retrieved 15 January 2012.
- Kurtzman CP (1994). "Molecular taxonomy of the yeasts". *Yeast*. **10** (13): 1727–1740. doi:10.1002/yea.320101306. PMID 7747515.
- "What are yeasts?". *Yeast Virtual Library*. 13 September 2009. Retrieved 28 November 2009.
- "Appendix I: Indo-European Roots". *The American Heritage Dictionary of the English Language* (4th ed.). 2000. Retrieved 16 November 2008.
- Phillips T. "Planets in a bottle: more about yeast". *Science@NASA*. Retrieved 3 October 2016.
- Huxley A. (1871). "Discourses: Biological & Geological (volume VIII) : Yeast". *Collected Essays*. Retrieved 28 November 2009.
- Ainsworth GC (1976). *Introduction to the History of Mycology*. Cambridge, UK: Cambridge University Press. p. 212.
- Schwann T. (1837). "Vorläufige Mittheilung, betreffend Versuche über die Weingährung und Fäulniss". *Annalen der Physik und Chemie* (in German). **41**: 184–193.
- Barnett JA (2004). "A history of research on yeasts 8: taxonomy". *Yeast*. **21**: 1141–1193. doi:10.1002/yea.1154. PMID 15515119.
- Barnett JA (2003). "Beginnings of microbiology and biochemistry: the contribution of yeast research". *Microbiology (Reading, Engl.)*. **149** (3): 557–567. doi:10.1099/mic.0.26089-0. PMID 12634325.
- Klieger PC (2004). *The Fleischmann yeast family*. Arcadia Publishing. p. 13. ISBN 978-0-7385-3341-4.
- "Le Comité des Fabricants de levure". COFALEC. Retrieved 21 February 2010.
- Snodgrass ME (2004). *Encyclopedia of Kitchen History*. New York, New York: Fitzroy Dearborn. p. 1066. ISBN 978-1-57958-380-4.
- Barnett JA (1975). "The entry of D-ribose into some yeasts of the genus *Pichia*". *Journal of General Microbiology*. **90** (1): 1–12. doi:10.1099/00221287-90-1-1. PMID 1176959.

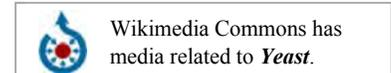
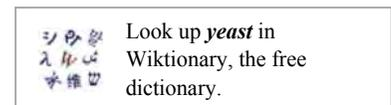
24. Arthur H, Watson K (1976). "Thermal adaptation in yeast: growth temperatures, membrane lipid, and cytochrome composition of psychrophilic, mesophilic, and thermophilic yeasts". *Journal of Bacteriology*. **128** (1): 56–68. PMC 232826  PMID 988016.
25. Kaufmann K, Schoneck A (2002). *Making Sauerkraut and Pickled Vegetables at Home: Creative Recipes for Lactic Fermented Food to Improve Your Health*. Book Publishing Company. ISBN 978-1-55312-037-7.
26. Suh SO, McHugh JV, Pollock DD, Blackwell M (2005). "The beetle gut: a hyperdiverse source of novel yeasts". *Mycological Research*. **109** (3): 261–265. doi:10.1017/S0953756205002388. PMC 2943959  PMID 15912941.
27. Sláviková E, Vadvkertiová R (2003). "The diversity of yeasts in the agricultural soil". *Journal of Basic Microbiology*. **43** (5): 430–436. doi:10.1002/jobm.200310277. PMID 12964187.
28. Herrera C, Pozo MI (2010). "Nectar yeasts warm the flowers of a winter-blooming plant". *Proceedings of the Royal Society B*. **277** (1689): 1827–1834. doi:10.1098/rspb.2009.2252. PMC 2871880  PMID 20147331.
29. Oyeka CA, Ugwu LO (2002). "Fungal flora of human toe webs". *Mycoses*. **45** (11–12): 488–491. doi:10.1046/j.1439-0507.2002.00796.x. PMID 12472726.
30. Martini A (1992). "Biodiversity and conservation of yeasts". *Biodiversity and Conservation*. **1** (4): 324–333. doi:10.1007/BF00693768.
31. Bass D, Howe A, Brown N, Barton H, Demidova M, Michelle H, Li L, Sanders H, Watkinson SC, Willcock S, Richards TA (2007). "Yeast forms dominate fungal diversity in the deep oceans". *Proceedings of the Royal Society B*. **274** (1629): 3069–3077. doi:10.1098/rspb.2007.1067. PMC 2293941  PMID 17939990.
32. Kutty SN; Philip R (2008). "Marine yeasts—a review" (PDF). *Yeast*. **25** (7): 465–483. doi:10.1002/yea.1599. PMID 18615863.
33. Sandhu DK, Waraich MK (1985). "Yeasts associated with pollinating bees and flower nectar". *Microbial Ecology*. **11** (1): 51–58. doi:10.1007/BF02015108. JSTOR 4250820. PMID 24221239.
34. Barley S. (10 February 2010). "Stinky flower is kept warm by yeast partner". *New Scientist*. (subscription required)
35. Little AEF, Currie CR (2008). "Black yeast symbionts compromise the efficiency of antibiotic defenses in fungus-growing ants". *Ecology*. **89** (5): 1216–1222. doi:10.1890/07-0815.1. PMID 18543616.
36. Magliani W, Conti S, Frazzi R, Ravanetti L, Maffei DL, Polonelli L (2006). "Protective antifungal yeast killer toxin-like antibodies". *Current Molecular Medicine*. **5** (4): 443–452. doi:10.2174/1566524054022558. PMID 15978000.
37. Balasubramanian MK, Bi E, Glotzer M (2004). "Comparative analysis of cytokinesis in budding yeast, fission yeast and animal cells". *Current Biology*. **14** (18): R806–818. doi:10.1016/j.cub.2004.09.022. PMID 15380095.
38. Yeong FM (2005). "Severing all ties between mother and daughter: cell separation in budding yeast". *Molecular Microbiology*. **55** (5): 1325–1331. doi:10.1111/j.1365-2958.2005.04507.x. PMID 15720543.
39. Neiman AM (2005). "Ascospore formation in the yeast *Saccharomyces cerevisiae*". *Microbiology and Molecular Biology Reviews*. **69** (4): 565–584. doi:10.1128/MMBR.69.4.565-584.2005. PMC 1306807  PMID 16339736.
40. Davey J. (1998). "Fusion of a fission yeast". *Yeast*. **14** (16): 1529–1566. doi:10.1002/(SICI)1097-0061(199812)14:16<1529::AID-YEA357>3.0.CO;2-0. PMID 9885154.
41. Bernstein C, Johns V (1989). "Sexual reproduction as a response to H₂O₂ damage in *Schizosaccharomyces pombe*". *Journal of Bacteriology*. **171** (4): 1893–1897. doi:10.1128/jb.171.4.1893-1897.1989. PMC 209837  PMID 2703462.
42. Herskowitz I. (1988). "Life cycle of the budding yeast *Saccharomyces cerevisiae*". *Microbiological Reviews*. **52** (4): 536–553. PMC 373162  PMID 3070323.
43. Katz Ezov T, Chang SL, Frenkel Z, Segrè AV, Bahalul M, Murray AW, Leu JY, Korol A, Kashi Y (2010). "Heterothallism in *Saccharomyces cerevisiae* isolates from nature: effect of HO locus on the mode of reproduction". *Molecular Ecology*. **19** (1): 121–131. doi:10.1111/j.1365-294X.2009.04436.x. PMC 3892377  PMID 20002587.
44. Ruderfer DM, Pratt SC, Seidel HS, Kruglyak L (2006). "Population genomic analysis of outcrossing and recombination in yeast". *Nature Genetics*. **38** (9): 1077–1081. doi:10.1038/ng1859. PMID 16892060.
45. Bernstein H, Bernstein C (2013). "Evolutionary Origin and Adaptive Function of Meiosis". In Bernstein C, Bernstein H. *Meiosis*. ISBN 978-953-51-1197-9. Retrieved 29 May 2016.
46. Birdsell JA; Wills C (2003). MacIntyre RJ; Clegg MT, eds. *The evolutionary origin and maintenance of sexual recombination: A review of contemporary models*. Evolutionary Biology Series >> Evolutionary Biology. **33**. Springer. pp. 27–137. ISBN 978-0306472619.
47. Hörandl E (2013). "Meiosis and the Paradox of Sex in Nature". *Meiosis*. doi:10.5772/56542. ISBN 978-953-51-1197-9.
48. Bai FY, Zhao JH, Takashima M, Jia JH, Boekhout T, Nakase T (2002). "Reclassification of the *Sporobolomyces roseus* and *Sporidiobolus pararoseus* complexes, with the description of *Sporobolomyces phaffii* sp. nov". *International Journal of Systematic and Evolutionary Microbiology*. **52** (6): 2309–2314. doi:10.1099/ijs.0.02297-0. PMID 12508902.
49. Chen X, Jiang ZH, Chen S, Qin W (2010). "Microbial and bioconversion production of D-xylitol and its detection and application". *International Journal of Biological Sciences*. **6** (7): 834–844. doi:10.7150/ijbs.6.834. PMC 3005349  PMID 21179590. 
50. Botstein D, Fink GR (2011). "Yeast: an experimental organism for 21st Century biology". *Genetics*. **189** (3): 695–704. doi:10.1534/genetics.111.130765. PMC 3213361  PMID 22084421. 
51. Priest FG, Stewart GG (2006). *Handbook of Brewing*. CRC Press. p. 84.
52. Gibson M. (2010). *The Sommelier Prep Course: An Introduction to the Wines, Beers, and Spirits of the World*. John Wiley and Sons. p. 361. ISBN 978-0-470-28318-9.
53. For more on the taxonomical differences, see Terrance M. Dowhanick, B.Sc., PH. D "Yeast – Strains and Handling Techiques" in The Practical Brewer, a publication of the Master Brewers Association of the Americas.
54. Amendola J, Rees N (2002). *Understanding Baking: The Art and Science of Baking*. John Wiley and Sons. p. 36. ISBN 978-0-471-40546-7.
55. "Brewer's yeast". University of Maryland Medical Center. Retrieved 15 January 2012.
56. Vanderhaegen B, Neven H, Cogne S, Vertrepin KJ, Derdelinckx C, Verachtert H (2003). "Bioflavoring and Beer Refermentation". *Applied Microbiology and Biotechnology*. **62** (2–3): 140–150. doi:10.1007/s00253-003-1340-5. PMID 12759790.
57. Custers MTJ (1940). *Onderzoekingen over het gistgeslacht Brettanomyces* (PhD thesis) (in Dutch). Delft, the Netherlands: Delft University.
58. Van der Walt JP. (1984). "The Yeasts: A Taxonomic Study". *Elsevier Science, Amsterdam* (3rd ed.): 146–150.
59. Oelofse A, Pretorius IS, du Toit M (2008). "Significance of *Brettanomyces* and *Dekkera* during winemaking: a synoptic review" (PDF). *South African Journal of Enology and Viticulture*. **29** (2): 128–144.

60. Yakobson CM (2010). "Pure culture fermentation characteristics of *Brettanomyces* yeast species and their use in the brewing industry".
61. Ross JP (September 1997). "Going wild: wild yeast in winemaking". *Wines & Vines*. Retrieved 15 January 2012.
62. González Techera A, Jubany S, Carrau FM, Gaggero C (2001). "Differentiation of industrial wine yeast strains using microsatellite markers". *Letters in Applied Microbiology*. **33** (1): 71–75. doi:10.1046/j.1472-765X.2001.00946.x. PMID 11442819.
63. Dunn B, Levine RP, Sherlock G (2005). "Microarray karyotyping of commercial wine yeast strains reveals shared, as well as unique, genomic signatures". *BMC Genomics*. **6** (1): 53. doi:10.1186/1471-2164-6-53. PMC 1097725 . PMID 15833139.
64. Research enables yeast suppliers to expand options (https://web.archive.org/web/20060921160928/http://www.gwrdc.com.au/downloads/0506docs/researcher.pdf) at the Wayback Machine (archived 21 September 2006). Retrieved 10 January 2007.
65. McBryde C, Gardner JM, de Barros Lopes M, Jiranek V (2006). "Generation of novel wine yeast strains by adaptive evolution". *American Journal of Enology and Viticulture*. **57** (4): 423–430.
66. Loureiro V, Malfeito-Ferreira M (2003). "Spoilage yeasts in the wine industry". *International Journal of Food Microbiology*. **86** (1–2): 23–50. doi:10.1016/S0168-1605(03)00246-0. PMID 12892920.
67. Lamar J. "*Brettanomyces* (Dekkera)". *Vincyclopedia*. Retrieved 28 November 2009.
68. Shore R (15 February 2011). "Eureka! Vancouver scientists take the headache out of red wine". *The Vancouver Sun*. Archived from the original on 17 February 2011.
69. Moore-Landecker, pp. 533–534.
70. Zinjarde S, Apte M, Mohite P, Kumar AR (2014). "*Yarrowia lipolytica* and pollutants: Interactions and applications". *Biotechnology Advances*. **32** (5): 920–933. doi:10.1016/j.biotechadv.2014.04.008. PMID 24780156.
71. Bankar AV, Kumar AR, Zinjarde SS (2009). "Environmental and industrial applications of *Yarrowia lipolytica*". *Applied Microbiology and Biotechnology*. **84** (5): 847–865. doi:10.1007/s00253-009-2156-8. PMID 19669134.
72. Bankar AV, Kumar AR, Zinjarde SS (2009). "Removal of chromium (VI) ions from aqueous solution by adsorption onto two marine isolates of *Yarrowia lipolytica*". *Journal of Hazardous Materials*. **170** (1): 487–494. doi:10.1016/j.jhazmat.2009.04.070. PMID 19467781.
73. Soares EV, Soares HMVM (2012). "Bioremediation of industrial effluents containing heavy metals using brewing cells of *Saccharomyces cerevisiae* as a green technology: A review". *Environmental Science and Pollution Research*. **19** (4): 1066–1083. doi:10.1007/s11356-011-0671-5. PMID 22139299.
74. Cappitelli F, Sorlini C (2008). "Microorganisms attack synthetic polymers in items representing our cultural heritage". *Applied and Environmental Microbiology*. **74** (3): 564–569. doi:10.1128/AEM.01768-07. PMC 2227722 . PMID 18065627. 
75. Singh H. (2006). *Mycoremediation: Fungal Bioremediation*. p. 507. ISBN 978-0-470-05058-3.
76. "Fuel Ethanol Production: GSP Systems Biology Research". *Genomic Science Program*. U.S. Department of Energy Office of Science. Archived from the original on 3 June 2009. Retrieved 28 November 2009.
77. Brat D, Boles E, Wiedemann B (2009). "Functional expression of a bacterial xylose isomerase in *Saccharomyces cerevisiae*". *Applied and Environmental Microbiology*. **75** (8): 2304–2311. doi:10.1128/AEM.02522-08. PMC 2675233 . PMID 19218403.
78. Ho NW, Chen Z, Brainard AP (1998). "Genetically engineered *Saccharomyces* yeast capable of effective cofermentation of glucose and xylose". *Applied and Environmental Microbiology*. **64** (5): 1852–1859. PMC 106241 . PMID 9572962.
79. Madhavan A, Srivastava A, Kondo A, Bisaria VS (2012). "Bioconversion of lignocellulose-derived sugars to ethanol by engineered *Saccharomyces cerevisiae*". *Critical Reviews in Biotechnology*. **32** (1): 22–48. doi:10.3109/07388551.2010.539551. PMID 21204601.
80. Smith A, Kraig B (2013). *The Oxford Encyclopedia of Food and Drink in America*. Oxford University Press. p. 440. ISBN 978-0-19-973496-2.
81. Teoh AL, Heard G, Cox J (2004). "Yeast ecology of Kombucha fermentation". *International Journal of Food Microbiology*. **95** (2): 119–126. doi:10.1016/j.ijfoodmicro.2003.12.020. PMID 15282124.
82. de Oliveira Leite AM, Miguel MA, Peixoto RS, Rosado AS, Silva JT, Paschoalin VM (2013). "Microbiological, technological and therapeutic properties of kefir: A natural probiotic beverage". *Brazilian Journal of Microbiology*. **44** (2): 341–349. doi:10.1590/S1517-83822013000200001. PMC 3833126 . PMID 24294220. 
83. Thaler M, Safferstein D (2014). *A Curious Harvest: The Practical Art of Cooking Everything*. Quarry Books. p. 129. ISBN 978-1-59253-928-4.
84. Duyff RL (2012). *American Dietetic Association Complete Food and Nutrition Guide, Revised and Updated* (4th ed.). Houghton Mifflin Harcourt. pp. 256–257. ISBN 978-0-544-66456-2.
85. Price C (Fall 2015). "The healing power of compressed yeast". *Distillations Magazine*. **1** (3): 17–23. Retrieved 2 December 2016.
86. Lee JG (ed.). "South East Asia Under Japanese Occupation – Harukoe (Haruku)". *Children (& Families) of the Far East Prisoners of War*. Retrieved 28 November 2009.
87. Dinleyici EC, Eren M, Ozen M, Yargic ZA, Vandenplas Y (2012). "Effectiveness and safety of *Saccharomyces boulardii* for acute infectious diarrhea". *Expert Opinion on Biological Therapy*. **12** (4): 395–410. doi:10.1517/14712598.2012.664129. PMID 22335323.
88. Johnson S, Maziade PJ, McFarland LV, Trick W, Donskey C, Currie B, Low DE, Goldstein EJ (2012). "Is primary prevention of *Clostridium difficile* infection possible with specific probiotics?". *International Journal of Infectious Diseases*. **16** (11): e786–92. doi:10.1016/j.ijid.2012.06.005. PMID 22863358.
89. Dai C, Zheng CQ, Jiang M, Ma XY, Jiang LJ (2013). "Probiotics and irritable bowel syndrome". *World Journal of Gastroenterology*. **19** (36): 5973–5980. doi:10.3748/wjg.v19.i36.5973. PMC 3785618 . PMID 24106397. 
90. McFarland LV (2010). "Systematic review and meta-analysis of *Saccharomyces boulardii* in adult patients". *World Journal of Gastroenterology*. **16** (18): 2202–22. doi:10.3748/wjg.v16.i18.2202. PMC 2868213 . PMID 20458757. 
91. Pedersen O, Andersen T, Christensen C (2007). "CO₂ in planted aquaria" (PDF). *The Aquatic Gardener*. **20** (3): 24–33.
92. Priest and Stewart (2006), p. 691. (https://books.google.com/books?id=TIYbNdrIsPEC&pg=PA691)
93. Brückner A, Polge C, Lentze N, Auerbach D, Schlattner U (2009). "Yeast two-hybrid, a powerful tool for systems biology". *International Journal of Molecular Sciences*. **10** (6): 2763–2788. doi:10.3390/ijms10062763. PMC 2705515 . PMID 19582228. 
94. Tong AHY, Boone C (2006). "Synthetic genetic array analysis in *Saccharomyces cerevisiae*". In Xiao W. *Yeast Protocols*. Springer Science & Business Media. pp. 171–191. ISBN 978-1-59259-958-5.

95. Ishiwata S, Kuno T, Takada H, Koike A, Sugiura R (2007). "Molecular genetic approach to identify inhibitors of signal transduction pathways". In Conn PM. *Sourcebook of Models for Biomedical Research*. Springer Science & Business Media. pp. 439–444. ISBN 978-1-58829-933-8.
96. Williams N. (1996). "Genome Projects: Yeast genome sequence ferments new research". *Science*. **272** (5261): 481. Bibcode:1996Sci...272..481W. doi:10.1126/science.272.5261.481. PMID 8614793.
97. Henahan S. (24 April 1996). "Complete DNA Sequence Of Yeast". *Science Updates*. Retrieved 15 January 2012.
98. Wood V, Gwilliam R, Rajandream MA, et al. (2002). "The genome sequence of *Schizosaccharomyces pombe*". *Nature*. **415** (6874): 871–880. doi:10.1038/nature724. PMID 11859360.
99. Reinert B. (1 March 2002). "*Schizosaccharomyces pombe*: Second yeast genome sequenced". *Genome News Network*. Retrieved 15 January 2012.
100. Lin Z, Li W-H (2014). "Comparative genomics and evolutionary genetics of yeast carbon metabolism". In Piskur J, Compagno C. *Molecular Mechanisms in Yeast Carbon Metabolism*. Springer. p. 98. ISBN 978-3-642-55013-3.
101. Siddiqui MS, Thodey K, Trenchard I, Smolke CD (2012). "Advancing secondary metabolite biosynthesis in yeast with synthetic biology tools". *FEMS Yeast Research*. **12** (2): 144–170. doi:10.1111/j.1567-1364.2011.00774.x. PMID 22136110.
102. Nilesen J. (2012). "Production of biopharmaceutical proteins by yeast. Advances through metabolic engineering". *Bioengineered*. **4** (4): 207–211. doi:10.4161/bioe.22856. PMC 3728191. PMID 23147168.
103. Cogliati M. (2013). "Global molecular epidemiology of *Cryptococcus neoformans* and *Cryptococcus gattii*: An atlas of the molecular types". *Scientifica*. **2013**: 675213. doi:10.1155/2013/675213. PMC 3820360. PMID 24278784.
104. O'Meara TR, Alspaugh JA (2012). "The *Cryptococcus neoformans* capsule: A sword and a shield". *Clinical Microbiology Reviews*. **25** (3): 387–408. doi:10.1128/CMR.00001-12. PMC 3416491. PMID 22763631.
105. "The Microbial World: Yeasts and yeast-like fungi" (<https://web.archive.org/web/20060925065545/http://helios.bto.ed.ac.uk/bto/microbes/yeast.htm>) at the Wayback Machine (archived 25 September 2006). *Institute of Cell and Molecular Biology*. Retrieved 24 December 2006.
106. Hurley R, de Louvois J, Mulhall A (1987). "Yeast as human and animal pathogens". In Rose AH, Harrison JS. *The Yeasts. Volume 1: Biology of Yeasts* (2nd ed.). New York, New York: Academic Press. pp. 207–281.
107. Brunke S, Hube B (2013). "Two unlike cousins: *Candida albicans* and *C. glabrata* infection strategies". *Cellular Microbiology*. **15** (5): 701–708. doi:10.1111/cmi.12091. PMC 3654559. PMID 23253282.
108. Kurtzman CP (2006). "Detection, identification and enumeration methods for spoilage yeasts". In Blackburn CDW. *Food spoilage microorganisms*. Cambridge, England: Woodhead Publishing. pp. 28–54. ISBN 978-1-85573-966-6.
109. Fleet GH, Praphailong W (2001). "Yeasts". In Moir CJ. *Spoilage of Processed Foods: Causes and Diagnosis*. Food Microbiology Group of the Australian Institute of Food Science and Technology (AIFST). pp. 383–397. ISBN 978-0-9578907-0-1.
110. Downes FP, Ito K (2001). *Compendium of Methods for the Microbiological Examination of Foods*. Washington, DC: American Public Health Association. p. 211. ISBN 978-0-87553-175-5.

External links

- *Saccharomyces* genome database (<http://www.yeastgenome.org>)
- Yeast growth and the cell cycle (http://biochemie.web.med.uni-muenchen.de/Yeast_Biol/10%20Yeast%20Growth%20and%20the%20Cell%20Cycle.pdf)
- Yeast virtual library (http://wiki.yeastgenome.org/index.php/General_Topics)



Retrieved from "<https://en.wikipedia.org/w/index.php?title=Yeast&oldid=754376999>"

Categories: Brewing ingredients | Food additives | Leavening agents | Medicinal fungi | Yeasts | Fermentation in food processing

- This page was last modified on 12 December 2016, at 09:35.
- Text is available under the Creative Commons Attribution-ShareAlike License; additional terms may apply. By using this site, you agree to the Terms of Use and Privacy Policy. Wikipedia® is a registered trademark of the Wikimedia Foundation, Inc., a non-profit organization.